

FireClass Addressable Fire Alarm Device Series

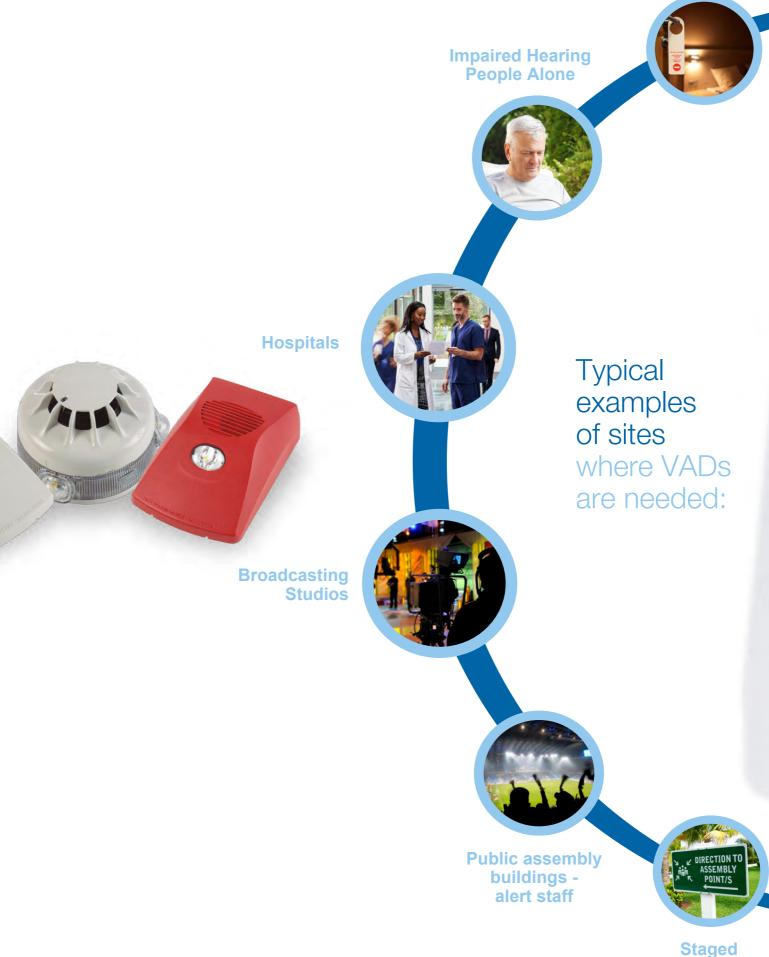
What to use where?

It is advisable to carry out a Fire Risk Assessment of the area to be covered before applying any system design. This will determine the type and specification of the devices required.

Sounders are considered as the most important of all the alarm devices. It is a mandatory requirement that sounders are used as an integral part of the fire detection and alarm system as sounders are considered the most important of all the alarm devices.

VADs are used to supplement sounders, providing an effective means of alerting and evacuating occupants of the building, as part of its fire safety strategy. Regulations and codes of practices recommend that they should be installed in places where audible devices alone would be ineffective, or, where they are simply undesirable. Installation of VADs has been mandatory since January 2014 and, with the introduction of the EN54-23 the use of VADs has grown considerably.

VIDs are generally used as a supplementary indication to raise situational awareness. But, when an event occurs, they cannot be used as the only means to alert people to a potential hazard.





Fire



FIRE ALARMA DEVIC

Other

What is EN54-23?

The recent release, by the European Committee for Standardization (CEN), of EN54-23 now clarifies the use of visual alarm devices in fire detection and alarm systems in non-domestic premises. These requirements became mandatory in January 2014.

EN54-23 now provides clarity by standardizing requirements, test methods and performance criteria of Visual Alarm Devices (VADs) and ensures all device parameters are measured in a uniform manner throughout Europe. Prior to this release, misinterpretation and confusion over a particular product's performance was a common concern in the industry as there was no EN standard in existence for VADs.

Coverage Volumes: Wall category

Main requirements from EN54-23 are:

- The coverage volume (i.e. volume within which required illumination is achieved) must be stated on the product or supporting documentation.
- The VAD should meet the requirement for coverage volume of at least one of the following categories: W (Wall), C (Ceiling), O (Open Class).
- Required illumination of 0.4 lux on a surface perpendicular to the direction of the light emitted from the VAD.
- The rate of flash should be stated between 0.5Hz and 2Hz.
- The devices must be classified as Type A, indoor and Type B, outdoor.

Coverage volume code: W – (x) - (y) W = wall mounted

x = maximum mounting height
y = length and width in meters of the cubic volume covered (to a minimum level of 0.4 lux) when the device is mounted to the wall at a height of x

Coverage volume code:

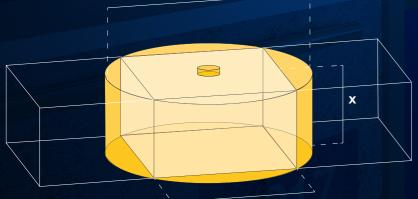
x = maximum mounting height

y = length and width in meters of the cubic volume covered (to a minimum level of 0.4 lux) when the device is mounted to the wall at a height of x

C = ceiling mounted

C - (x) - (y)

Ceiling category



y

У

y/1.414

X

(Serve

Open class category

The coverage volume and its shape are specified by the manufacturer and include mounting position and orientation alongside any restriction on the mounting height.

///






Faster reaction to alarm activation 20ms Pulse Length

In the last decade, power efficient LED technology become more prevalent and replaced xenon as light source in most of the visual indicating and alarm devices in the market. Recent research has shown that the effect of the LED light on the human eye is influenced by the light pulse length and this may not be the same as that emitted by a Xenon light.

Independent laboratory tests show that duration of the pulse within visual alarm devices influences the way people react to it. Interestingly, the shorter the pulse duration, the faster the reaction. Consequently shorter pulse durations of LED devices will result in improved reactions as attention to the light is drawn sooner.

At FireClass we understand how the shorter pulse length is a crucial element in improving reaction times.

The new range of devices from FireClass capture these latest innovations and breakthroughs in light technology to operate LED devices with a pulse duration that does not exceed 20ms. This can have an effect on the human eye that is comparable to Xenon light.



Low current

Power consumption is the biggest consideration when complying with EN54-23. The new visual alarm and indication devices from FireClass have been specifically designed to operate with low levels of current consumption, meaning more devices can be used on a loop. This makes system design and installation easier and far more cost effective.





Reflective Monitoring and Self Test

Regular testing of fire detection systems is necessary but is often disruptive especially in buildings such as hospitals or hotels. The new range of fire alarm devices from FireClass are, smart enough to test themselves without disruption when required.

Reflective Light Monitoring (RLM) is used to perform a full self-test of all VADs.

Reflective Sound Monitoring (RSM) enables a full-self test of sounding devices.

High quality and expertise

Our group has extensive expertise for notification devices within the USA. We have sold millions of devices improving our product and sales knowledge. Now, FireClass can benefit from this impressive knowledge.

Our new alarm devices are made in worldclass globally certified European factories, which ensure the highest levels of quality and environmental health and safety. RSM and RLM measure and test sound and light output. These are not based on electronic measurements or simulations, but on real output. This method of testing is highly accurate and reassures the end user by providing a high level of confidence in the performance of the system.

These self-tests can be triggered from the panel user interface at any time..

N.B. Available on FC32/64/240 panels only



FC440AVW, FC440AVR, FC445AVR

Addressable wall sounder VADs



General Information

	FC440AVW	FC440AVR	FC445AVR
Coverage volume code	W-2.4-7.5	W-2.4-7.5	W-2.4-7.5
Devices per loop	Up to 36 (*)	Up to 36 (*)	Up to 36 (*)
Flash rate	0.5 / 1 Hz	0.5 / 1 Hz	0.5 / 1 Hz
Dimensions (WxHxD) mm	89 x 135 x 40 (without BackBox)	89 x 135 x 40 (without BackBox)	105 x 135 x 97 (with IP BackBox)
Sound output @ 1m	Up to 100dBA	Up to 100dBA	Up to 100dBA
Body colour	White	Red	Red
Flash colour	White	White	White
IP code	IP21C	IP21C	IP55
Approvals	EN54-3, 23, 17	EN54-3, 23, 17	EN54-3, 23, 17

(*) Full intensity VAD with sounder at high volume, 0.5 A loop.

Loop quantities are for guidance only and should be verified with loop the calculator.

General Features

- A compact and unobtrusive sounder solution
- Reflective Sound Monitoring (RSM)
- Reflective Light Monitoring (RLM)
- Self-test (**)
- Shorter Light Pulse for faster response
- Indoor and outdoor versions
- Indoor models can be semi-flush or surface mounted including a choice of shallow or deep back box
- IP rated option has a deep surface back box for use
- with suitable IP-rated glands and cabling - Power and data from the loop. No additional wiring or
- power supplies required
- Product Order Codes

- Built-in line isolator
- 16 selectable tones
- Realistic Conventional Bell Tone
- 2 selectable volumes
- 2 selectable flash rates
- Select the tone volume and flash rate using panel configuration software
- Independent addressable control of the sounder and beacon
- Different tones can be used for fire alarm and class change
- Rectangle wall mount for an aesthetically pleasing option
- A locking pin/screw supplied which prevents unauthorized removal

576.440.007(*) 576.440.008(*)	FC440AVW Addressable Wall Sounder VAD White FC440AVR Addressable Wall Sounder VAD Red	557.080.010	A-BOX Flush Back Box Adaptor For Indoor Wall Sounder / VAD / VID
576.440.009(*)		557.080.011	D-BOXR Deep Surface Back Box For Indoor
	VAD IP Red		Wall Sounder / VAD / VID Red
557.080.007	S-BOXR Shallow Surface Back Box For Indoor	557.080.012	D-BOXW Deep Surface Back Box For Indoor
	Wall Sounder / VAD / VID Red		Wall Sounder / VAD / VID White
557.080.008	S-BOXW Shallow Surface Back Box For		

FC440AIW, FC440AIR and FC445AIR

Addressable wall sounder and VIDs



General Information



	FC440AIW	FC440AIR	FC445AIR
Devices per loop	Up to 46 (*)	Up to 46 (*)	Up to 46 (*)
Flash rate	0.5 / 1 Hz	0.5 / 1 Hz	0.5 / 1 Hz
Dimensions (WxHxD) mm	89 x 135 x 40 (without BackBox)	89 x 135 x 40 (without BackBox)	105 x 153 x 97 (with I.P BackBox)
Sound output @ 1m	Up to 100dBA	Up to 100dBA	Up to 100dBA
Body colour	White	Red	Red
Flash colour	Red	Red	Red
IP code	IP21C	IP21C	IP55
Approvals	EN54-3, 17	EN54-3, 17	EN54-3, 17

(*) Beacon at 0.5Hz with sounder at high volume, 0.5 A loop.

Loop quantities are for guidance only and should be verified with the loop calculator.

General Features

- A compact and unobtrusive sounder solution
- Reflective Sound Monitoring (RSM)
- Light is electronically monitored by the control panel
- Self-test (**)
- Indoor and outdoor versions
- Indoor models can be semi-flush or surface mounted including a choice of shallow or deep back box
- IP rated option has a deep surface back box
- Power and data from the loop. No additional wiring or power supplies required
- Built-in line isolator
- 16 selectable tones

Product Order Codes

576.440.011	FC440AIW Addressable Wall Sounder VID White	557.080.010	A-BOX Flush Back Box Adaptor For Indoor Wall
576.440.012	FC440AIR Addressable Wall Sounder VID Red		Sounder / VAD / VID
576.440.013	FC445AIR Addressable Wall Sounder VID IP Red	557.080.011	D-BOXR Deep Surface Back Box For Indoor Wall
557.080.007	S-BOXR Shallow Surface Back Box For Indoor		Sounder / VAD / VID Red
	Wall Sounder / VAD / VID Red	557.080.012	D-BOXW Deep Surface Back Box For Indoor Wall
557.080.008	S-BOXW Shallow Surface Back Box For Indoor Wall		Sounder / VAD / VID White
	Sounder / VAD / VID White		

- Realistic Conventional Bell Tone
- 2 selectable volumes
- 2 selectable flash rates
- Select the tone volume and flash rate using panel configuration software
- Independent addressable control of the sounder and beacon
- Different tones can be used for fire alarm and class change
- Rectangle wall mount for an aesthetically pleasing option
- A locking pin/screw supplied which prevents unauthorized removal

Addressable wall sounders



General Information

	FC440SW	FC440SR	FC445SR
Devices per loop	Up to 59 (*)	Up to 59 (*)	Up to 59 (*)
Dimensions (WxHxD) mm	89 x 135 x 40 (without BackBox)	89 x 135 x 40 (without BackBox)	105 x 153 x 97 (with IP BackBox)
Sound output @ 1m	Up to 100dBA	Up to 100dBA	Up to 100dBA
Body colour	White	Red	Red
IP code	IP21C	IP21C	IP55
Approvals	EN54-3, 17	EN54-3, 17	EN54-3, 17

(*) Sounder set at high volume. 0.5 A loop.

Loop guantities are for guidance only and should be verified with the loop calculator.

General Features

- A compact and unobtrusive sounder solution
- Reflective Sound Monitoring (RSM)
- Self-test (**)
- Indoor and outdoor versions
- Indoor models can be semi-flush or surface mounted including a choice of shallow or deep back box
- IP rated option has a deep surface back box
- Power and data from the loop. No additional wiring or power supplies required
- Built-in line isolator

Product Order Codes

576.440.003	FC440SW Addressable Wall Sounder White
576.440.004	FC440SR Addressable Wall Sounder Red
576.440.005	FC445SR Addressable Wall Sounder IP
557.080.007	S-BOXR Shallow Surface Back Box For Indoor
	Wall Sounder / VAD / VID Red

557.080.008 S-BOXW Shallow Surface Back Box For Indoor Wall Sounder / VAD / VID White

- 16 selectable tones

- Realistic Conventional Bell Tone
- 2 selectable volumes
- Select the tone volume using panel configuration software
- Different tones can be used for fire alarm and class change
- Rectangle wall mount for an aesthetically pleasing option
- A locking pin/screw supplied which prevents unauthorized removal

557.080.010	A-BOX Flush Back Box Adaptor For Indoor
	Wall Sounder / VAD / VID
557.080.011	D-BOXR Deep Surface Back Box For Indoor
	Wall Sounder / VAD / VID Red
557.080.012	D-BOXW Deep Surface Back Box For Indoor

Wall Sounder / VAD / VID White

FC440AVB and FC441AVB

Addressable sounder VAD bases

General Information



	FC440AVB	FC441AVB
Coverage volume code	C-3-8	C-3-15
Devices per loop	Up to 43 (*)	Up to 27 (*)
Flash rate	0.5 / 1 Hz	0.5 / 1 Hz
Dimensions (ØxH) mm	135 x 45	135 x 45
Sound output @ 1m	Up to 90dBA	Up to 90dBA
Body colour	Clear	Clear
Flash colour	White	White
IP code	IP21C	IP21C
Approvals	EN54-3, 23, 17	EN54-3, 23, 17

(*) Full intensity VAD with sounder at high volume, 0.5 A loop. Loop quantities are for guidance only and should be verified with loop the calculator.

General Features

- A compact and discrete solution
- VAD approved to EN54-23 with two ranges, standard power and high power available
- High Power option provides a larger VAD
- coverage volume compared to Standard
- Reflective Sound Monitoring (RSM)
- Reflective Light Monitoring (RLM)
- Self-test (**)
- Shorter Light Pulse for faster response
- Optimise the system design for lowest power requirements and lowest cost installation
- Triple light source
- One point of installation for detector, sounder and visual indicator with no additional wiring

Product Order Codes

576.440.006 (*) FC440AVB Addressable Base Sounder VAD Standard Power 576.440.014 (*) FC441AVB Addressable Base Sounder VAD High Power

- Independent addressable control of the sounder and beacon
- Built-in line isolator
- Select the tone, volume and flash rate using panel configuration software
- 15 selectable tones. Allows users to select the tone with which they are most familiar.
- Realistic Conventional Bell Tone
- 2 selectable volumes
- 2 selectable flash rates
- Different tones can be used for fire alarm and class change
- VADs and sounders are synchronised over the entire loop
- A locking pin supplied with the base which prevents the unauthorized removal of the detector
- Provides an EN54-23 approved upgrade path for legacy systems

557.080.001 B-CAP Blanking Cap For Sounder / VID / VAD Bases White 557.080.002 A-CON Conduit Adaptor For Sounder / VID /

VAD Bases White

FC440SB and FC440AIB

Addressable sounder base and addressable sounder VID base



General Information

This helps to reduce installation costs as no additional wiring is required. Additionally

	FC440SB	FC440AIB
Devices per loop	Up to 115 (*)	Up to 74 (**)
Flash rate	N/A	0.5 / 1 Hz
Dimensions (ØxH)mm	114 x 45	114 x 45
Sound output @ 1m	Up to 90dBA	Up to 90dBA
Body colour	White	Clear
Flash colour	N/A	Red
IP code	IP21C	IP21C
Approvals	EN54,3, 17	EN54,3, 17

(*) Sounder at high volume, 0.5 A loop. (**) Beacon at 0.5 Hz with sounder at high volume, 0.5 A loop.

Loop guantities are for guidance only and should be verified with the loop calculator.

General Features

- A compact and discrete solution
- One point of installation for detector, sounder and visual indicator with no additional wiring
- Reflective Sound Monitoring (RSM)
- Light is electronically monitored by the control panel
- Self-test (***)
- Independent addressable control of the sounder and beacon
- Built-in line isolator
- Select the tone, volume and flash rate using panel configuration software

Product Order Codes

- 576.440.002 FC440SB Addressable Base Sounder
- 576.440.010 FC440AIB Addressable Base Sounder VID
- 557.080.001 B-CAP Blanking Cap For Sounder / VID / VAD Bases White
- 557.080.002 A-CON Conduit Adaptor for Sounder / VID / VAD Bases White

- 15 selectable tones. Allows users to select the tone
- with which they are most familiar - Realistic Conventional Bell Tone
- 4 selectable volumes - 2 selectable flash rates
- Different tones can be used for fire alarm and class change
- VIDs and sounders are synchronised over the entire loop
- A locking pin supplied with the base which prevents the unauthorized removal of the detector

FC440DSB Detector Sounder Base

Detector activated sounder base



General Information

Devices per loop	Up
Dimensions (ØxH) mm	11
Sound output @ 1m	Up
Body colour	W
IP code	IP2
Approvals	EN

(*) Sounder at high volume, 0.5 A loop. Loop quantities are for guidance only and should be verified with the loop calculator

General Features

- A compact and discrete solution
- One point of installation for detector and sounder with no additional wiring
- Low power with up to 250 sounders on a single loop. Provides uncompromised system design solutions
- Simple to select the tone and volume using switches.
- No special training or tools needed

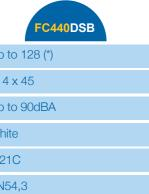
Product Order Codes

576.440.001 FC440DSB FireClass Detector Base Sounder 557.080.001 B-CAP Blanking Cap for Sounder / VID / VAD Bases White

557.080.002 A-CON Conduit Adaptor for Sounder / VID / VAD Bases White

The information provided in this brochure is provided for informational purposes only. The materials are general in nature; they are not offered as advice on a particular matter and should not be relied on as such. The materials contained in this brochure are the copyrighted property of Johnson Controls unless a separate copyright notice is placed on the material. FireClass is a registered marks. Unauthorized use is strictly prohibited. Graphics or images displayed are for visual purposes only and actual products may vary.





- 9 selectable tones
- 4 selectable volumes
- A locking pin supplied with the base which prevents the unauthorized removal of the detector
- Replaces FC430SB and it is compatible with FireClass addressable detectors

FC445CAV and FC440CAVB

Addressable wall sounder VAD and sounder VAD base



General Information

	FC445CAV	FC440AVB
Coverage volume code	W-2.4-7.5	C-3-8
Devices per loop	Up to 44 (*)	Up to 67 (*)
Flash rate	0.5 / 1 Hz	0.5 / 1 Hz
Dimensions (WxHxD)/ (ØxH) mm	105x 153x 97 (with IP BackBox)	135x45
Sound output @ 1m	Up to 100dBA	Up to 90dBA
Body colour	Red	Clear
Flash colour	White	White
IP code	IP55	IP21C
Approvals	EN54-3, 23, 17	EN54-3, 23, 17

(*) Low Intensity VAD with sounder at high volume, 0.5A loop. Loop quantities are for guidance only and should be verified with loop the calculator.

General Features

- A compact and unobtrusive sounder solution
- Shorter Light Pulse for faster response
- FC445CAV is outdoor versions with a deep surface back box for use with suitable IP-rated glands and cabling
- Power and data from the loop. No additional wiring or power supplies required
- Built-in line isolator
- 16 selectable tones for FC445CAV
- 15 selectable tones for FC440AVB
- Realistic Conventional Bell Tone

Product Order Codes

576.440.016 FC440CAVB FireClass Addressable Base Sounder Beacon VAD BC 576.440.017 FC445CAV FireClass Addressable Wall Sounder Beacon VAD BC

- 2 selectable volumes for FC445CAV
- 4 selectable volumes for FC440CAVB
- 2 selectable flash rates
- Select the tone volume and flash rate using panel configuration software





For more information about FireClass fire detection technology visit: www.fireclass.net or contact us at FireClasssales@tycoint.com

FireClass locations at:

Johnson Controls Tyco Park Grimshaw Lane Newton Heath, Manchester M40 2WL United Kingdom

Tel: +44 (0) 161 259 4000 Fax: +44 (0) 161 875 0491

Johnson Controls PO Box 61355 Block D, Floor 3 Office Park Building #56, Dubai Internet City, Dubai, United Arab Emirates

Tel: +971 (0) 488 386 89 Fax: +971 (0) 488 386 74

Johnson Controls Yangin Korunum Sistemleri Anonim Sirketi Ehibeyt Mahallesi, Aykon Plaza 1242, Cadde, Nox 36 Kat 2/10 06520 Balgat - Ankara Turkey

Tel: +90 (0) 312 473 7011 Fax: +971 (0) 312 473 7392

Johnson Controls Unit 3, Thandanani Office Park Halfway Gardens Midrand 3610 South Africa

Tel: +27 (0) 110 269 476

Johnson Controls c/ Isaac Peral 3 28823 Coslada (Madrid) Spain

Tel: +34 (0) 913 807 460

Johnson Controls Via Gabbiano 22 Zona Industriale S. Scolastica 64013 Corropoli (TE) Italy

FireClassSalesIT@tycoint.com

Johnson Controls Rua Robert Bosch, 568 Barra Funda São Paulo / SP 01141-010 Brazil

Tel: +55 (0) 112 192 9100 Email: FireClassSalesLATAM@tycoint.com

Johnson Controls 59-61. Etele út 1119 Budapest Hungary

Tel: +36 (1) 481 138 3 fax +36 1 203 4427



Johnson Controls Kopersteden 1 P.O. Box 198, 7500 AD Enschede The Netherlands

Tel : +31 (0) 534 284 444 Fax : +31 (0) 534 283 377 verkoopNL@tyco-bspd.com

Johnson Controls 1002, Wing, c'/ 10th Floor Godrej Coliseum Sion, Mumbai - 400 022 India

Tel : +91 (0) 226 628 6628 Fax : +91 (0) 226 628 6650

Johnson Controls 2 Serangoon North Avenue 5 07-01 Singapore 554911 Tel: +65 6577 4360 Fax: +65 6481 8791 Email: info.apac@tycofp.com