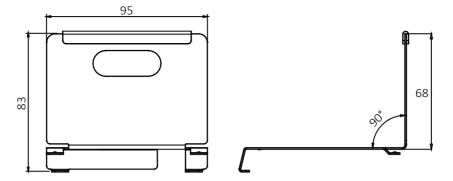
# HIKVISION

Video Intercom Table Bracket

Installation Guide

# **1** Appearance and Dimension



Unit: mm

### **Specifications**

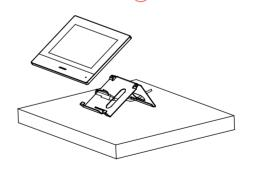
Product	Table Bracket
Material	SUS430, silica gel
Working temperature	-10 °C to +55 °C (14 °F to 131 °F)
Working humidity	10% to 90%
Dimension (W × H × D)	95 × 83 × 98.9 mm(3.74" × 3.27" × 3.89")

# 2 Installation

### **Before You Start**

- a. Make sure the device in the package is
- installation environment.

- to connect the indoor station.
- 3. Hook the indoor station to the table bracket tightly by inserting the table bracket hooks into the slot on the rear panel of the indoor station, during which the lock catch will be locked automatically.





Product Information

This Manual is applicable to Wireless Card Reader.

(http://overseas.hikvision.com/en/).

properties of their respective owners.

Manual

About this Manual

Legal Disclaimer

LOSS OF DATA OR

IF REQUIRED

USED WITH ILLEGITIMATE PURPOSES.

APPLICABLE LAW, THE LATER PREVAILS.

COPYRIGHT @2019 Hangzhou Hikvision Digital Technology Co., Ltd. Any and all information, including, among others, wordings, pictures, graphs are the properties of Hangzhou Hikvision Digital Technology Co., Ltd. or its subsidiaries (hereinafter referred to be "Hikvision"). This user manual (hereinafter referred to be "the Manual") cannot be reproduced, changed, translated, or distributed, partially or wholly, by any means, without the prior written permission of Hikvision. Unless otherwise stipulated. Hikvision does not make any warranties. guarantees or representations, express or implied, regarding to the

The Manual includes instructions for using and managing the product. Pictures, charts, images and all other information hereinafter are for description and explanation only. The information contained in the Manual is subject to change, without notice, due to firmware updates or other reasons. Please find the latest version in the company website

Please use this user manual under the guidance of professionals.

HIKVISION Trademarks Acknowledgement and other Hikvision's

trademarks and logos are the properties of Hikvision in various jurisdictions. Other trademarks and logos mentioned below are the

TO THE MAXIMUM EXTENT PERMITTED BY APPLICABLE LAW. THE

PRODUCT DESCRIBED, WITH ITS HARDWARE, SOFTWARE AND FIRMWARE, IS PROVIDED "AS IS". WITH ALL FAULTS AND FRRORS, AND HIKVISION MAKES NO WARRANTIES, EXPRESS OR IMPLIED, INCLUDING WITHOUT LIMITATION, MERCHANTABILITY, SATISFACTORY QUALITY, FITNESS FOR A PARTICULAR PURPOSE, AND NON-INFRINGEMENT OF THIRD PARTY. IN NO EVENT WILL HIKVISION, ITS DIRECTORS, OFFICERS, EMPLOYEES, OR AGENTS BE LIABLE TO YOU FOR ANY SPECIAL, CONSEQUENTIAL, INCIDENTAL OR INDIRECT DAMAGES INCILIDING AMONG OTHERS DAMAGES FOR LOSS OF BUSINESS PROFITS, BUSINESS INTERRUPTION, OR

DOCUMENTATION, IN CONNECTION WITH THE USE OF THIS PRODUCT, EVEN IF HIKVISION HAS BEEN ADVISED OF THE POSSIBILITY OF SUCH REGARDING TO THE PRODUCT WITH INTERNET ACCESS, THE USE OF PRODUCT SHALL BE WHOLLY AT YOUR OWN RISKS. HIKVISION SHALL NOT

TAKE ANY RESPONSIBILITES FOR ABNORMAL OPERATION, PRIVACY LEAKAGE OR OTHER DAMAGES RESULTING FROM CYBER ATTACK. HACKER ATTACK, VIRUS INSPECTION, OR OTHER INTERNET SECURITY RISKS: HOWEVER, HIKVISION WILL PROVIDE TIMELY TECHNICAL SUPPORT

SURVEILLANCE LAWS VARY BY JURISDICTION, PLEASE CHECK ALL

RELEVANT LAWS IN YOUR JURISDICTION BEFORE USING THIS PRODUCT IN ORDER TO ENSURE THAT YOUR USE CONFORMS THE APPLICABLE LAW.

HIKVISION SHALL NOT BE LIABLE IN THE EVENT THAT THIS PRODUCT IS

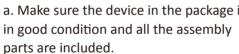
IN THE EVENT OF ANY CONFLICTS BETWEEN THIS MANUAL AND THE

This product and - if applicable - the supplied accessories too are marked with "CE" and comply therefore with the applicable harmonized European standards listed under the RE Directive 2014/53/EU, the EMC Directive 2014/30/EU, the LVD Directive 2014/35/EU, the RoHS Directive 2011/65/EU.

2012/19/EU (WEEE directive): Products marked with this symbol cannot be disposed of as unsorted municipal waste in the European Union. For proper recycling, return this product to your local supplier upon the purchase of equivalent new equipment, or dispose of it at designated collection points. For more information see: www.recvclethis.info



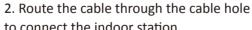
2006/66/EC (battery directive): This product contains a battery that cannot be disposed of as unsorted municipal waste in the European Union. See the product documentation for specific battery information. The battery is marked with this symbol, which may include lettering to indicate cadmium (Cd), lead (Pb), or mercury (Hg). For proper recycling, return the battery to your supplier or to a designated collection point. For more information see:www.recyclethis.info



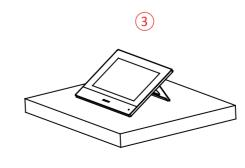
b. Check the product specification for the

### Installation











UD15105B