

DS-K1T342EFWX-E1 Face Recognition Terminal



Face recognition terminal adopts deep learning algorithm, which helps to recognize the face faster with higher accuracy. It also supports multiple authentication modes: face/card/fingerprint authentication, etc. It can be applied in multiple scenarios, such as buildings, enterprises, financial industries, and other important areas.

- Max.1500 faces capacity, Max.3000 fingerprints capacity, and Max.3000 cards
- Face Recognition Terminal, 4.3-inch LCD touch screen, 2 Mega pixel wide-angle lens, built-in EM card reading module
- Two-way audio with client software, indoor station, and main station; Supports TCP/IP, Wi-Fi
- Supports ISAPI, ISUP5.0
- Configuration via the web client
- Face Recognition Distance: 0.3 m to 1.5 m; Duration < 0.2 s/User; Accuracy rate ≥ 99%
- Supports face with mask recognition
- Powers supply by standard PoE and at the same time powers supply for door lock (12 VDC/1 A)
- Supports platform-applied personal PIN and device-set personal PIN



Specification

System					
Operation system	Linux				
Display					
Dimensions	4.3-inch				
Resolution	272 × 480				
Туре	LCD				
Operation method	Capacitive touch screen				
Video					
Pixel	2 MP				
Lens	× 2				
Video standard	PAL (Default) and NTSC				
Network					
Wired network	10 M/100 M self-adaptive				
Wi-Fi	Support				
Interface					
PoE	IEEE802.3at, standard PoE				
Network interface	1				
RS-485	1				
Wiegand	1				
Lock output	1				
Exit button	1				
Door contact input	1				
TAMPER	1				
USB	1				
Capacity					
Card capacity	3,000				
Face capacity	1,500				
Fingerprint capacity	3,000				
Event capacity	150,000				
Authentication					
Card type	EM card				
Card reading frequency	125 KHz				
Face recognition duration	< 0.2 s				
Face recognition accuracy rate	> 99%				
Face recognition distance	0.3 to 1.5 m				
Fingerprint recognition duration	<1s				
General					
Power supply	Power input: Power interface (power adapter included, 12 VDC/1 A) or PoE (37 to 57 VDC/0.6 A) Power output: Power supply for door lock, 12 VDC/1 A (only when the device is powered by PoE supporting powering supply for door lock)				
Working temperature	-30 °C to 60 °C (-22 °F to 140 °F)				
<u> </u>	,				

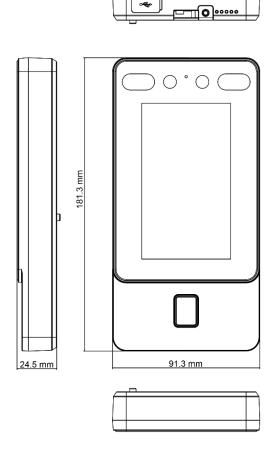


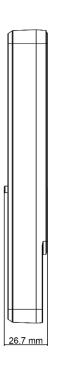
Working humidity	0 to 90% (No condensing)			
Dimensions	91.3 mm × 181.3 mm × 24.5 mm (3.59" × 7.14" × 0.96")			
Installation	Wall Mounting			
Protective level	IP65			
Language	English, Spanish (South America), Arabic, Thai, Indonesian, Russian, Vietnamese,			
	Portuguese (Brazil), Korean			
Weight	Gross weight: 0.93 kg (2.05 lbs)			
	Net weight: 0.36 kg (0.79 lbs)			
Function				
Face anti-spoofing	Support			
Audio prompt	Support			
Time synchronization	Support			

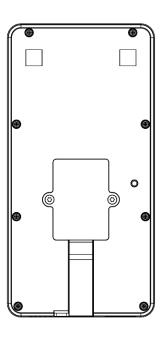
Available Model

DS-K1T342EFWX-E1

Dimension









Accessory

Optional

DS-KAB6-ZU1	DS-KAB671-P2	DS-KAB34X-S1	DS-KAB6-W1
		2020	



Headquarters No.555 Qianmo Road, Binjiang District, Hangzhou 310051, China T +86-571-8807-5998 www.hikvision.com

Follow us on social media to get the latest product and solution information.





HikvisionHQ



HikvisionHQ







