

European Office

Taylor House • 34 Sherwood Road • Bromsgrove Worcestershire • B60 3DR • England

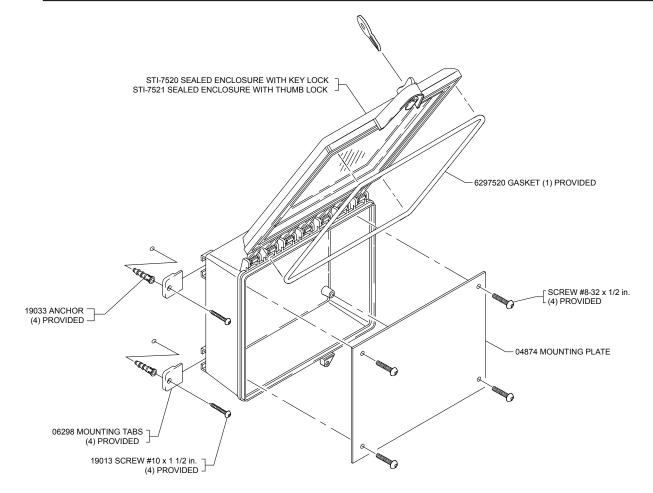
Tel: 44 (0) 1527 520 999 Fax: 44 (0) 1527 501 999 E-mail: info@sti-emea.com • Web: www.sti-emea.com

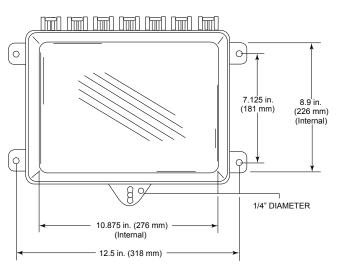
USA - Headquarters

2306 Airport Road • Waterford, Michigan 48327-1209 Phone: 248-673-9898 • Fax: 248-673-1246

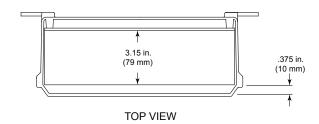
Toll Free: 800-888-4784 • E-mail: info@sti-usa.com

Web: www.sti-usa.com





FRONT VIEW



INTERNAL PRODUCT DIMENSIONS

INSTALLATION INSTRUCTIONS

- 1. Insert the (4) mounting tabs into the (4) back box slots.
- 2. Using the installed mounting tabs as a template, mark and drill (4) 1/4 in. diameter holes and complete installation as shown.

CLEANING INSTRUCTIONS

Rinse with water to remove abrasive dust and dirt. Wash with soap or mild detergent using a soft cloth. DO NOT SCRUB OR USE BRUSHES OR ABRASIVES. Rinse once more, then dry with a soft cloth or chamois. To remove grease or wet paint, rub gently with a cloth wetted thoroughly with naphtha. Then wash and rinse. DO NOT USE RAZOR BLADES OR GASOLINE.

NEMA 4X

Three year warranty or a one year limited warranty (from date of purchase) on most products. See website for details. Electronic warranty form at www.sti-usa.com/wc14.



INSTALLATION OF STI-7520 & STI-7521 NEMA 4X PROTECTIVE CABINET

All specifications and information shown were current as of publication and are subject to change without notice.



